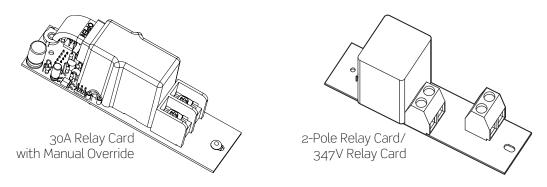


Z-MAX[™] Plus Relay Cards



DESCRIPTION

Leviton's Z-MAX Plus Relay Cards are the "heart" of the Z-MAX Plus system providing the actual control of the load as directed by the control electronics. Z-MAX Plus products use individual relay cards for each circuit allowing for the most flexibility in matching the relay type to your specific requirements. The benefit of a single relay card for a single circuit allows an infinite arrangement of relay type to position in your system and supports individual replacement should the need ever occur. For maximum equipment protection, the standard 30A relay card with handle has a short circuit current rating (SCCR) of 20,000A to allow it to withstand higher current inrushes caused by short circuit conditions.

RELAY TYPE	WIRE SIZE	WIRE TYPE	TORQUE	MAX VOLTAGE	TUNGSTEN RATING (120V)	BALLAST RATING	MOTOR RATING (120V/277V)	INDUCTIVE BALLAST TRANSFORMER, HID RATING
, ,	#14-#8 AWG	Solid or Stranded	16 in-lbs	277V	20A	30A	1/2 HP/1 HP	30A
				347V		20A		20A
1-Pole N/O or N/C Relay Card (18,000 SCCR) (RELAY-030)	#14-#8 AWG	Solid or Stranded	16 in-lbs	277V	20A	ЗоА	1/2 HP/2 HP	30A
2-Pole N/O Relay Card (RELAY-2PL)	#14-#6 AWG	Solid or Stranded	20.5 in-lbs	277V Per Pole (48oV)	-	20A	2 HP @ 240V & 480V	20A
1-Pole N/C Relay Card (RELAY-1NC)	#14-#8 AWG	Solid or Stranded	7 in-lbs	277V	20A	20A	1 HP/2 HP	20A
2-Pole N/C Relay Card (RELAY-2NC)	#14-#6 AWG	Solid or Stranded	20.5 in-lbs	277V Per Pole (480V)	-	20A	2 HP @ 240V & 480V	20A
347V N/O Relay Card (RELAY-347)	#14-#6 AWG	Solid or Stranded	20.5 in-lbs	347V	-	20A	-	20A

Leviton Mfg. Co., Inc. Lighting Management Systems

20497 SW Teton Avenue, Tualatin, OR 97062 1-800-736-6682 Tech Line: 1-800-959-6004 Fax: 503-404-5594 www.leviton.com/lms © 2009 Leviton Manufacturing Co., Inc. All rights reserved. Subject to change without notice.

PRODUCT DATA

FEATURES

- Reporting relay cards* report the following:
 - Control status
 - Amount of current flow
 - Current deviates from recorded level
 - Failed relay
- Relay cards individually replaceable
- Mechanical attachment to panel of each relay card is with a single screw
- Listed for use with ballasted loads
- From the panel, each relay card can be controlled as follows:
 - Override On
 - Override Off
 - Locked Override On
 - Locked Override Off
 - Timed On
 - Timed Override Off
- 10 year warranty on relay cards

Environmental

- Operating Temperature Range: 32-104°F (0-40°C)
- Relative Humidity: less than 90% non-condensing

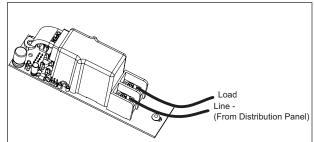
ORDERING INFORMATION

CAT. NO.	DESCRIPTION
RELAY-L30	1-Pole N/O or N/C Relay Card with Manual
	Override, 30A, 120-277V, 347V, 20A Ballast
RELAY-030	1-Pole N/O or N/C Relay Card, 30A, 120-277V
RELAY-2PL	2-Pole, N/O Relay Card, 20A, 208-480V
RELAY-1NC	1-Pole N/C Relay Card, 20A, 120-277V
RELAY-2NC	2-Pole N/C Relay Card, 20A, 208-480V
RELAY-347	347V N/O Relay Card, 20A, 347V

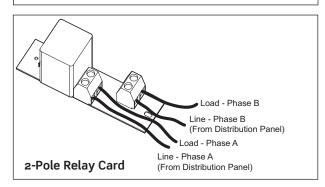
* Consult factory for availability.

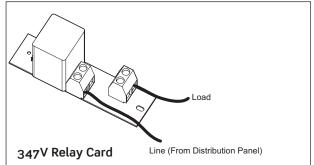
Z-MAX Plus Relay Cards

TYPICAL WIRING DIAGRAMS









Leviton Manufacturing Co., Inc. Lighting Management Systems

20497 SW Teton Avenue, Tualatin, OR 97062

Telephone: 1-800-736-6682 • FAX: 503-404-5594 • Tech Line (6:00AM-4:00PM P.S.T. Monday-Friday): 1-800-959-6004

Leviton Manufacturing of Canada, Ltd.

165 Hymus Boulevard, Pointe Claire, Quebec HgR 1Eg • Telephone: 1-800-469-7890 • FAX: 1-800-563-1853

Leviton S. de R.L. de C.V.

Lago Tana 43, Mexico DF, Mexico CP 11290 • Tel. (+52) 55-5082-1040 • FAX: (+52) 5386-1797 • www.leviton.com.mx

Visit our Website at: www.leviton.com/lms

© 2009 Leviton Manufacturing Co., Inc. All rights reserved. Subject to change without notice.